

Science First. ORELAP ID: 4101 OLCC#: 010-10233216933 20756 High Desert Court STE 6, Bend, OR 97701 (541) 299-2008

KEG.CBO.191

Lab ID: B250316-01 & B250316-02

Ablis CBD

Harvest / Process Lot: KEG.CBO.191 METRC Batch ID: KEG.CBO.191 METRC Sample Tag: KEG.CBO.191

Date Sampled: 03/26/25 **Date Printed:** 04/1/25

Potency Analysis

Analytical Method: De Backer, Journal of Chromatography b.2009. 11.004 - SOP 102 - Cannabinoids via High Performance Liquid Chromatography

Averaged Cannabinoids	mg/g	LOQ	RPD (%)
THCA	<loq< td=""><td>0.00266</td><td>NA</td></loq<>	0.00266	NA
delta 9-THC	<loq< td=""><td>0.00266</td><td>NA</td></loq<>	0.00266	NA
delta 8-THC	<loq< td=""><td>0.00266</td><td>NA</td></loq<>	0.00266	NA
CBDA	<loq< td=""><td>0.00266</td><td>NA</td></loq<>	0.00266	NA
CBGA	<loq< td=""><td>0.00266</td><td>NA</td></loq<>	0.00266	NA
CBD	0.128	0.00266	2.733
CBG	<loq< td=""><td>0.00266</td><td>NA</td></loq<>	0.00266	NA
CBN	<loq< td=""><td>0.00266</td><td>NA</td></loq<>	0.00266	NA
CBC	<loq< td=""><td>0.00266</td><td>NA</td></loq<>	0.00266	NA
THCV	<loq< td=""><td>0.00266</td><td>NA</td></loq<>	0.00266	NA
Total CBG	<loq< td=""><td>0.00133</td><td>NA</td></loq<>	0.00133	NA
Total Cannabinoids	0.128	0.00133	2.733

Total THC <LOQ mg/g


Total CBD 0.128 mg/g

Results that fail state testing requirements will be highlighted Red.

<LOQ - Results below the Limit of Quantitation

ORELAP accredited cannabinoid analytes include only CBDA, CBD, THCA, delta-9-THC, and delta-8-THC. Acid form of THC/CBD are decarboxylated by heat, lose 12% of original mass as CO2. Result = *bioactive*

"Total" Cannabinoid accounts for decarboxylation and moisture content. Total THC = [(THCA×0.877) + Δ9THC] / (100%-MC)



Science First. ORELAP ID: 4101 OLCC#: 010-10233216933 20756 High Desert Court STE 6, Bend, OR 97701 (541) 299-2008


KEG.CBO.191

Lab ID: B250316-01

Ablis CBD

Harvest / Process Lot: KEG.CBO.191 METRC Batch ID: KEG.CBO.191 METRC Sample Tag: KEG.CBO.191

Date Sampled: 03/26/25 **Date Printed:** 04/1/25



Science First. ORELAP ID: 4101 OLCC#: 010-10233216933 20756 High Desert Court STE 6, Bend, OR 97701 (541) 299-2008

KEG.CBO.191

Ablis CBD

Laboratory ID: B250316-01

Potency Analysis

Subcontracted Analysis Subcontracting Lab: Britebox Labs Bend

Analytical Method: De Backer, Journal of Chromatography b.2009. 11.004 - BBLB SOP 009 - Cannabinoids via High Performance Liquid Chromatography

Cannabinoids	mg/g	LOQ	Notes
THCA	< LOQ	0.002654	
delta 9-THC	< LOQ	0.002654	
delta 8-THC	< LOQ	0.002654	
CBDA	< LOQ	0.002654	
CBD	0.1263	0.002654	
CBGA	< LOQ	0.002654	
CBG	< LOQ	0.002654	
CBN	< LOQ	0.002654	
CBC	< LOQ	0.002654	
THCV	< LOQ	0.002654	
Total CBG	< LOQ	0.001327	
Total Cannabinoids	0.1263	0.001327	

Total THC < LOQ mg/g


Total CBD 0.1263 mg/g

Results that fail state testing requirements will be highlighted Red.

<LOQ - Results below the Limit of Quantitation

ORELAP accredited cannabinoid analytes include only CBDA, CBD, THCA, delta-9-THC, and delta-8-THC. Acid form of THC/CBD are decarboxylated by heat, lose 12% of original mass as CO2. Result = *bioactive*

"Total" Cannabinoid accounts for decarboxylation and moisture content. Total THC = [(THCA×0.877) + Δ9THC] / (100%-MC)



Science First. ORELAP ID: 4101 OLCC#: 010-10233216933 20756 High Desert Court STE 6, Bend, OR 97701 (541) 299-2008

KEG.CBO.191

Ablis CBD


Laboratory ID: B250316-01

Quality Control Potency

Batch: B25C244 - BB Potency

Blank(B25C244-BLK1)							
Analyte	Result	LOQ	Units	%Recovery Limits	Extracted	Analyzed	Notes
THCA	< LOQ	0.03969	mg/g		03/31/25 10:13	04/01/25 15:09	
delta 9-THC	< LOQ	0.03969	mg/g		03/31/25 10:13	04/01/25 15:09	
CBGA	< LOQ	0.03969	mg/g		03/31/25 10:13	04/01/25 15:09	
CBDA	< LOQ	0.03969	mg/g		03/31/25 10:13	04/01/25 15:09	
CBD	< LOQ	0.03969	mg/g		03/31/25 10:13	04/01/25 15:09	
CBN	< LOQ	0.03969	mg/g		03/31/25 10:13	04/01/25 15:09	
CBG	< LOQ	0.03969	mg/g		03/31/25 10:13	04/01/25 15:09	
delta 8-THC	< LOQ	0.03969	mg/g		03/31/25 10:13	04/01/25 15:09	
CBC	< LOQ	0.03969	mg/g		03/31/25 10:13	04/01/25 15:09	
THCV	< LOQ	0.03969	mg/g		03/31/25 10:13	04/01/25 15:09	

LCS(B25C244-BS	S1)						
Analyte	% Recovery	LOQ	Units	%Recovery Limits	Extracted	Analyzed	Notes
THCA	102	0.2345	mg/g	90-110	03/31/25 10:13	04/01/25 15:09	
delta 9-THC	101	0.2345	mg/g	90-110	03/31/25 10:13	04/01/25 15:09	
CBDA	102	0.2345	mg/g	90-110	03/31/25 10:13	04/01/25 15:09	
CBD	101	0.2345	mg/g	90-110	03/31/25 10:13	04/01/25 15:09	
delta 8-THC	101	0.2345	mg/g	90-110	03/31/25 10:13	04/01/25 15:09	



Science First. ORELAP ID: 4101 OLCC#: 010-10233216933 20756 High Desert Court STE 6, Bend, OR 97701 (541) 299-2008

KEG.CBO.191

Ablis CBD

Laboratory ID: B250316-01

Notes and Definitions

- B Analyte detected in method blank, but not associated samples.
- B2 Analyte detected in sample and associate methold blank.
- C Interference due to co-elution.
- D Initial result exceeded calibration range, reported data are based on analysis of a dilution.
- H Non-homogenous samle matrix affecting RPD and/or QC.
- I Manual Integration was performed.
- L Duplicate sample relative precent difference (RPD) exceeds QC limits.
- M Anomalous results due to matrix interference
- Peaks manually split.
- Q1 QC out of limits but still oK
- Q2 Quality Control outside QC limits. Data considered estimate.
- Q3 CCV was above the acceptance criteria. Non-detect samples are considered acceptable.
- Q4 CCV was below the acceptance criteria, however the sample still exceeds the regulatory limit.
- R Marginal Exceedence.
- U Reported result is an estimate. The analyte was detected above the calibration range.
- X Problems with initial analysis, reported data are from reinjection of prepared sample.
- <LOQ Results below the Limit of Quantitation Compound not detected