

Science First. ORELAP ID: 4101 OLCC#: 010-10233216933

20756 High Desert Court STE 6, Bend, OR 97701 (541) 299-2008

Ablis Strawberry Mojito

Lab ID: B231031-03 & B231031-04

Ablis CBD

Harvest / Process Lot: 2023.10.16_LDBCANSMJ008 METRC Batch ID: 2023.10.16_LDBCANSMJ008 METRC Sample Tag: 2023.10.16_LDBCANSMJ008

Date Sampled: 10/26/23 **Date Printed:** 11/3/23

Potency Analysis

Analytical Method: BBL-Potency-Proprietary SOP BBL_009 Potency Analysis by HPLC-UV-Vis


Cannabinoids	mg/g	LOQ
THCA	<loq< td=""><td>0.0132</td></loq<>	0.0132
delta 9-THC	<loq< td=""><td>0.0132</td></loq<>	0.0132
delta 8-THC	<loq< td=""><td>0.0132</td></loq<>	0.0132
CBDA	<loq< td=""><td>0.0132</td></loq<>	0.0132
CBGA	<loq< td=""><td>0.0132</td></loq<>	0.0132
CBD	0.175	0.0132
CBG	<loq< td=""><td>0.0132</td></loq<>	0.0132
CBN	<loq< td=""><td>0.0132</td></loq<>	0.0132
CBC	<loq< td=""><td>0.0132</td></loq<>	0.0132
THCV	<loq< td=""><td>0.0132</td></loq<>	0.0132
Total CBG	<loq< td=""><td>0.00132</td></loq<>	0.00132
Total Cannabinoids	0.175	0.00132

Total THC <LOQ mg/g

Total CBD 0.175 mg/g
CBD RPD: 1.14%

Acid form of THC/CBD are decarboxylated by heat, lose 12% of original mass as CO2. Result = *bioactive* "Total" Cannabinoid accounts for decarboxylation and moisture content. Total THC = [(THCA \times 0.877) + Δ 9THC] / (100%-MC)

<LOQ - Results below the Limit of Quantitation



Science First. ORELAP ID: 4101 OLCC#: 010-10233216933

20756 High Desert Court STE 6, Bend, OR 97701 (541) 299-2008

Ablis Strawberry Mojito

Lab ID: B231031-03

Ablis CBD

Harvest / Process Lot: 2023.10.16_LDBCANSMJ008 METRC Batch ID: 2023.10.16_LDBCANSMJ008 METRC Sample Tag: 2023.10.16_LDBCANSMJ008

Date Sampled: 10/26/23 **Date Printed:** 11/3/23

Potency Analysis

Analytical Method: JA-Potency-Proprietary SOP JA_009 Potency Analysis by HPLC-UV-Vis


Cannabinoids	mg/g	LOQ	Notes
THCA	< LOQ	0.0134	
delta 9-THC	< LOQ	0.0134	
delta 8-THC	< LOQ	0.0134	
CBDA	< LOQ	0.0134	
CBGA	< LOQ	0.0134	
CBD	0.176	0.0134	
CBG	< LOQ	0.0134	
CBN	< LOQ	0.0134	
CBC	< LOQ	0.0134	
THCV	< LOQ	0.0134	
Total CBG	< LOQ	0.00134	•
Total Cannabinoids	0.176	0.00134	

Total THC < LOQ mg/g

Total CBD 0.176 mg/g

<LOQ - Results below the Limit of Quantitation

Acid form of THC/CBD are decarboxylated by heat, lose 12% of original mass as CO2. Result = *bioactive* "Total" Cannabinoid accounts for decarboxylation and moisture content. Total THC = [(THCA \times 0.877) + Δ 9THC] / (100%-MC)



Science First. ORELAP ID: 4101 OLCC#: 010-10233216933

20756 High Desert Court STE 6, Bend, OR 97701 (541) 299-2008

Ablis Strawberry Mojito

Ablis CBD


Laboratory ID: B231031-03

Quality Control Potency

Batch: B23J218 - BB Potency

Blank(B23J218-	-BLK1)						
Analyte	Result	LOQ	Units	%Recovery Limits	Extracted	Analyzed	Notes
THCA	< LOQ	0.191	mg/g		10/27/23 11:24	11/02/23 14:09	
delta 9-THC	< LOQ	0.191	mg/g		10/27/23 11:24	11/02/23 14:09	
CBGA	< LOQ	0.191	mg/g		10/27/23 11:24	11/02/23 14:09	
CBDA	< LOQ	0.191	mg/g		10/27/23 11:24	11/02/23 14:09	
CBD	< LOQ	0.191	mg/g		10/27/23 11:24	11/02/23 14:09	
CBN	< LOQ	0.191	mg/g		10/27/23 11:24	11/02/23 14:09	
CBG	< LOQ	0.191	mg/g		10/27/23 11:24	11/02/23 14:09	
delta 8-THC	< LOQ	0.191	mg/g		10/27/23 11:24	11/02/23 14:09	
CBC	< LOQ	0.191	mg/g		10/27/23 11:24	11/02/23 14:09	
Total CBG	< LOQ	0.0191	mg/g		10/27/23 11:24	11/02/23 14:09	
THCV	< LOQ	0.191	mg/g		10/27/23 11:24	11/02/23 14:09	

LCS(B23J218-B	SS1)						
Analyte	% Recovery	LOQ	Units	%Recovery Limits	Extracted	Analyzed	Notes
THCA	103	0.975	mg/g	90-110	10/27/23 11:24	11/02/23 14:09	
delta 9-THC	102	0.975	mg/g	90-110	10/27/23 11:24	11/02/23 14:09	
CBDA	101	0.975	mg/g	90-110	10/27/23 11:24	11/02/23 14:09	
CBD	105	0.975	mg/g	90-110	10/27/23 11:24	11/02/23 14:09	
delta 8-THC	101	0.975	mg/g	90-110	10/27/23 11:24	11/02/23 14:09	



Science First. ORELAP ID: 4101 OLCC#: 010-10233216933

20756 High Desert Court STE 6, Bend, OR 97701 (541) 299-2008

Ablis Strawberry Mojito

Ablis CBD

Laboratory ID: B231031-03

Notes and Definitions

- B Analyte detected in method blank, but not associated samples.
- B2 Analyte detected in sample and associate methold blank.
- C Interference due to co-elution.
- D Initial result exceeded calibration range, reported data are based on analysis of a dilution.
- H Non-homogenous samle matrix affecting RPD and/or QC.
- I Manual Integration was performed.
- L Duplicate sample relative precent difference (RPD) exceeds QC limits.
- M Anomalous results due to matrix interference
- Peaks manually split.
- Q1 QC out of limits but still oK
- Q2 Quality Control outside QC limits. Data considered estimate.
- Q3 CCV was above the acceptance criteria. Non-detect samples are considered acceptable.
- Q4 CCV was below the acceptance criteria, however the sample still exceeds the regulatory limit.
- R Marginal Exceedence.
- U Reported result is an estimate. The analyte was detected above the calibration range.
- X Problems with initial analysis, reported data are from reinjection of prepared sample.
- <LOQ Results below the Limit of Quantitation Compound not detected